

Skyline College Scorecard Student Success Outcomes

Presented for Discussion to IEC November 25, 2019

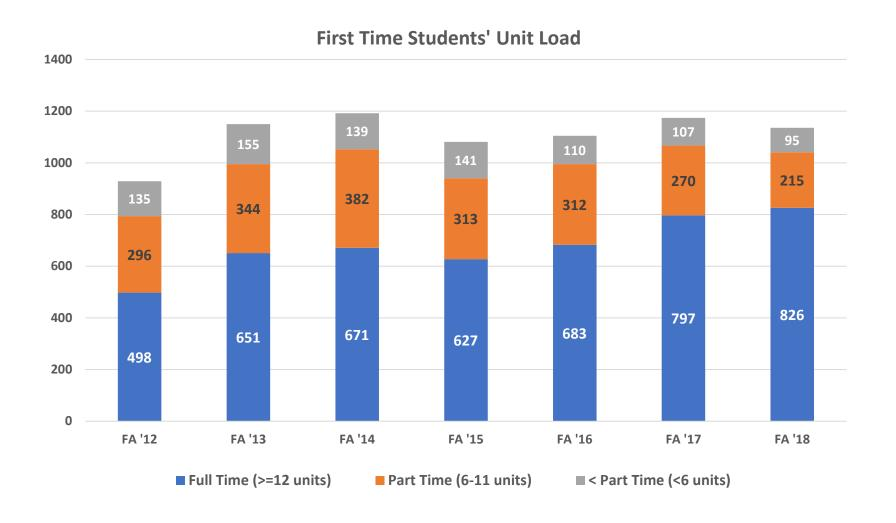
Scorecard Metrics



Cohort Based Metrics

- Student Educational Plan Completion in first year
- Initial enrollment in transfer level math & English
- Completion of transfer level math & English in first year
- Retention (Fall-Spring & Fall-Spring-Fall)
- Continued FT enrollment (for students who started as FT)
- Successful earning of units toward degree or certificate
- Completion of a degree or certificate within 3 years

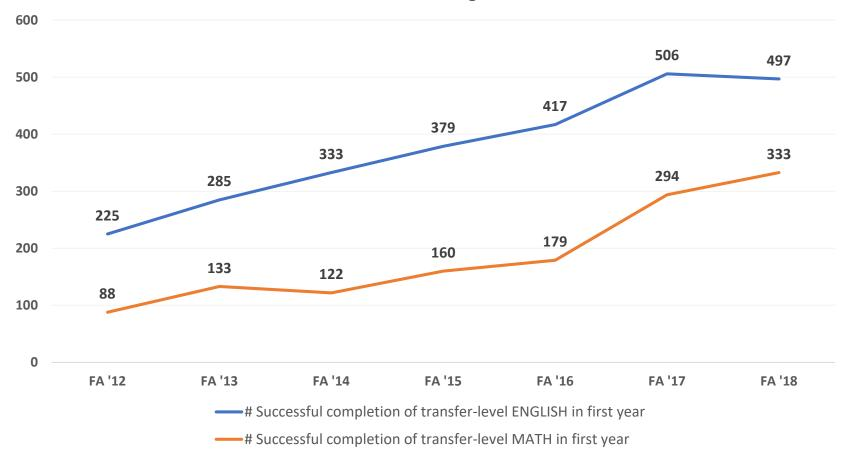
Growth in First-Time Full Time Students





Dramatic growth in number of students completing transfer-level math & English in first year


Number of First-Time Full Time Students Completing Transfer Level Math and English in First Year





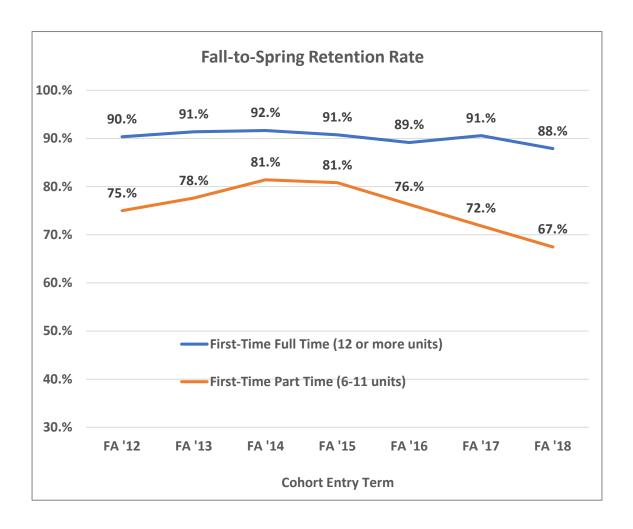
Dramatic growth in number of students completing transfer-level math & English in first year

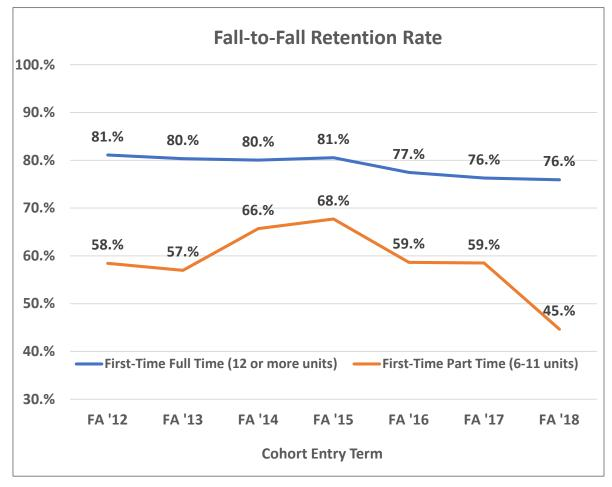
Number of First-Time Full Time Students Completing Transfer Level Math and English in First Year





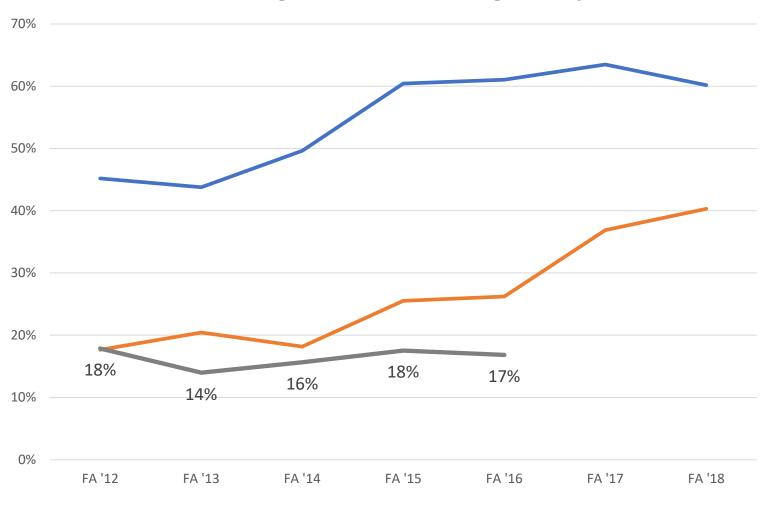
Decline in Retention Rates





Transfer Level Math & English and Degree Completion

Transfer Level Math and English in First Year and Degree Completion within 3 Years



- Successful completion of transferlevel English in first year
- Successful completion of transferlevel math in first year
- % of students completing a degree within 3 years (150% of normal time)

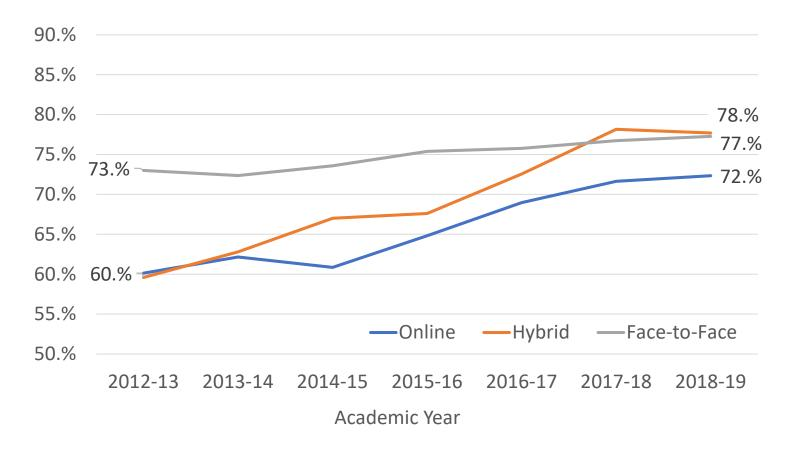
Scorecard Metrics



Metrics reported for each academic year (non-cohort based)

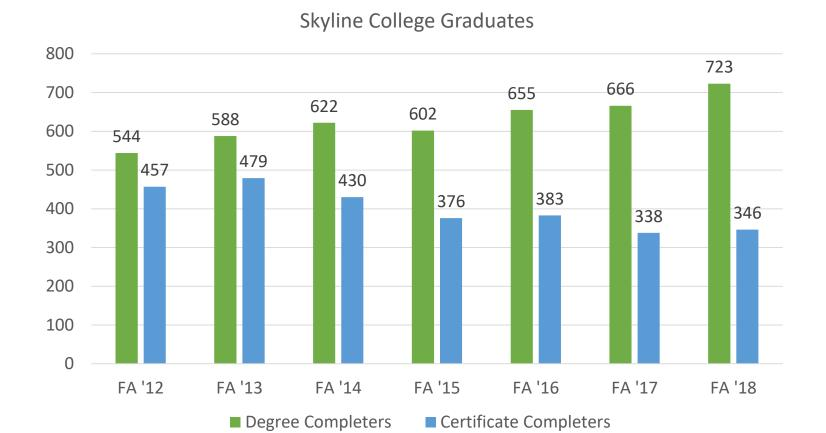
- Number of students who complete a degree
- Number of students who complete a certificate
- Number of students who transfer to a CSU
- Number of students who transfer to a UC
- Successful course completion rates (Face to face, online, hybrid)

Successful Course Completion Rates





Graduates





Transfers

