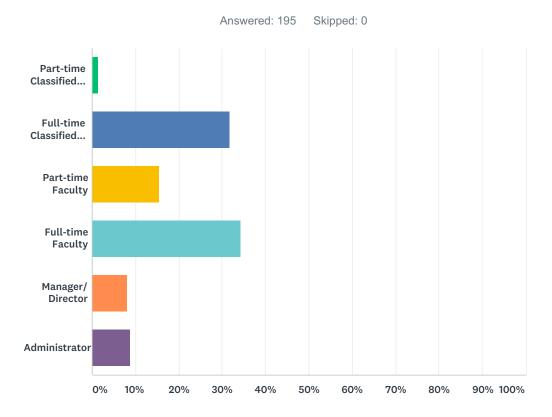
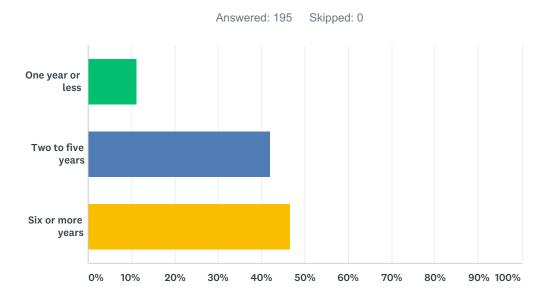
## Q1 I am a/an:



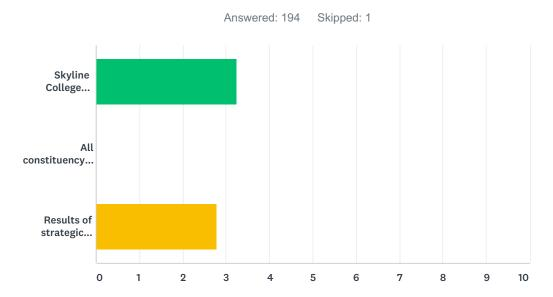
ANSWER CHOICES	RESPONSES	
Part-time Classified Staff	1.54%	3
Full-time Classified Staff	31.79%	62
Part-time Faculty	15.38%	30
Full-time Faculty	34.36%	67
Manager/ Director	8.21%	16
Administrator	8.72%	17
TOTAL		195

# Q2 How long have you been employed at Skyline College?



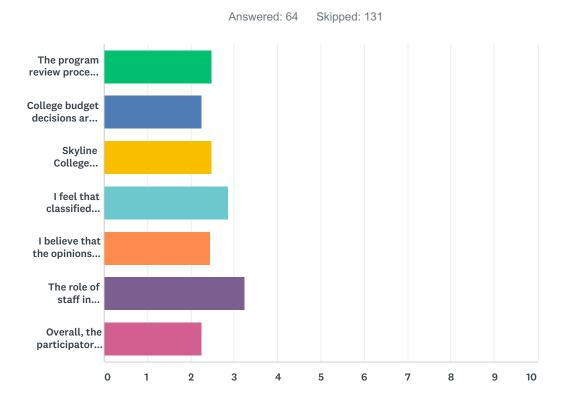
ANSWER CHOICES	RESPONSES	
One year or less	11.28%	22
Two to five years	42.05%	82
Six or more years	46.67%	91
TOTAL		195

# Q3 Skyline College's fulfillment of its Mission, Vision, and Values:



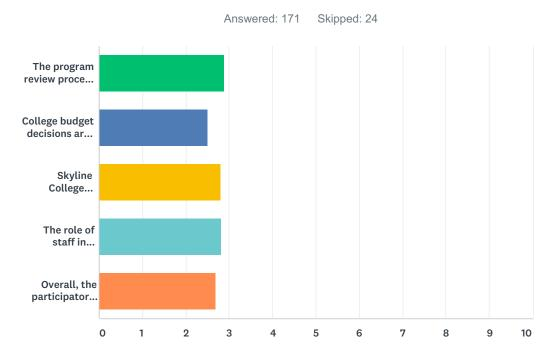
	STRONGLY DISAGREE	DISAGREE	AGREE	STRONGLY AGREE	TOTAL	WEIGHTED AVERAGE
Skyline College actively works toward fulfilling its mission, vision, and values.	5.67% 11	6.19% 12	46.91% 91	41.24% 80	194	3.24
All constituency groups work collaboratively towards the achievement of college goals.	0.00%	0.00% 0	0.00%	0.00%	0	0.00
Results of strategic college goals (e.g., Balanced Scorecard, strategic metrics, etc.) are regularly shared with campus constituencies.	8.65% 16	22.70% 42	50.27% 93	18.38% 34	185	2.78

## Q4 Governance and planning:



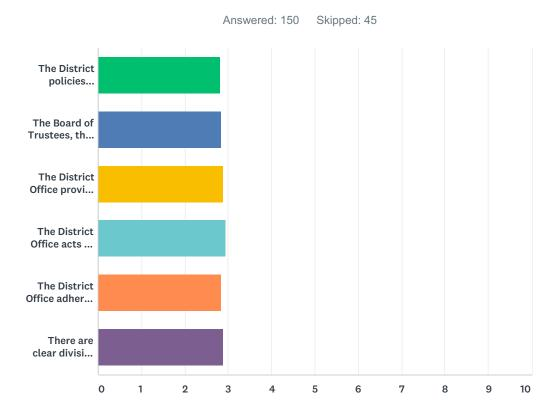
	STRONGLY DISAGREE	DISAGREE	AGREE	STRONGLY AGREE	TOTAL	WEIGHTED AVERAGE
The program review process helps to promote positive change on campus.	25.00% 1	25.00% 1	25.00% 1	25.00% 1	4	2.50
College budget decisions are based on input from all college constituencies.	25.00% 1	25.00% 1	50.00% 2	0.00%	4	2.25
Skyline College encourages staff and faculty participation in the decision-making process.	25.00% 1	0.00%	75.00% 3	0.00%	4	2.50
I feel that classified staff is provided adequate opportunities to participate on important college councils and committees.	4.69% 3	17.19% 11	65.63% 42	12.50% 8	64	2.86
I believe that the opinions of classified staff are given appropriate weight in matters of institutional importance.	11.29% 7	38.71% 24	45.16% 28	4.84% 3	62	2.44
The role of staff in participatory governance is clearly stated and publicized.	0.00%	0.00%	75.00% 3	25.00% 1	4	3.25
Overall, the participatory governance process is working well at Skyline College.	25.00% 1	25.00% 1	50.00% 2	0.00%	4	2.25

## Q5 Governance and planning:



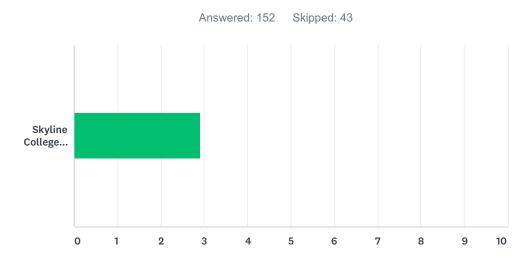
	STRONGLY DISAGREE	DISAGREE	AGREE	STRONGLY AGREE	TOTAL	WEIGHTED AVERAGE
The program review process helps to promote positive change on campus.	4.76% 8	20.24% 34	57.14% 96	17.86% 30	168	2.88
College budget decisions are based on input from all college constituencies.	10.84% 18	34.34% 57	46.99% 78	7.83% 13	166	2.52
Skyline College encourages staff and faculty participation in the decision-making process.	7.14% 12	23.21% 39	52.38% 88	17.26% 29	168	2.80
The role of staff in participatory governance is clearly stated and publicized.	5.59% 9	23.60% 38	53.42% 86	17.39% 28	161	2.83
Overall, the participatory governance process is working well at Skyline College.	8.81% 14	24.53% 39	54.72% 87	11.95% 19	159	2.70

# Q6 San Mateo Community College District Office's support for Skyline College:



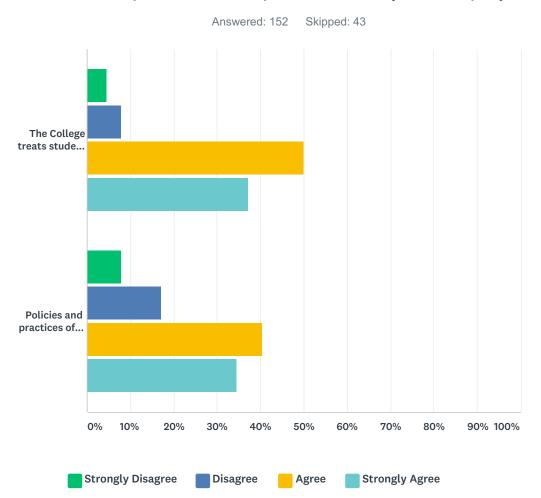
	STRONGLY DISAGREE	DISAGREE	AGREE	STRONGLY AGREE	TOTAL	WEIGHTED AVERAGE
The District policies provide effective management and guidance of campus programs and services.	6.25% 9	18.75% 27	61.81% 89	13.19% 19	144	2.82
The Board of Trustees, the District Office, and the College function as mutually supporting, yet independent, self-governing units.	6.25% 9	15.28% 22	65.28% 94	13.19% 19	144	2.85
The District Office provides necessary services that support Skyline's mission.	4.83% 7	17.24% 25	63.45% 92	14.48% 21	145	2.88
The District Office acts in a manner consistent with Board policies, statutes, and regulations.	5.76% 8	8.63% 12	71.94% 100	13.67% 19	139	2.94
The District Office adheres to clearly defined policies consistent with the mission of the district.	6.47% 9	16.55% 23	63.31% 88	13.67% 19	139	2.84
There are clear divisions of authority and responsibility between and among the District Office, Governing Board and Skyline College.	5.00% 7	17.86% 25	60.71% 85	16.43% 23	140	2.89

# Q7 Professional development for employees:



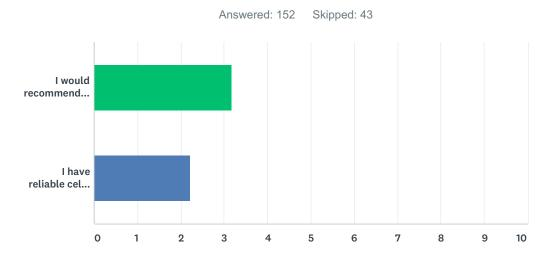
	STRONGLY DISAGREE	DISAGREE	AGREE	STRONGLY AGREE	TOTAL	WEIGHTED AVERAGE
Skyline College provides adequate opportunities for training related to my area of responsibility.	4.61% 7	26.32% 40	42.11% 64	26.97% 41	152	2.91

# Q8 Campus and workplace diversity and equity:



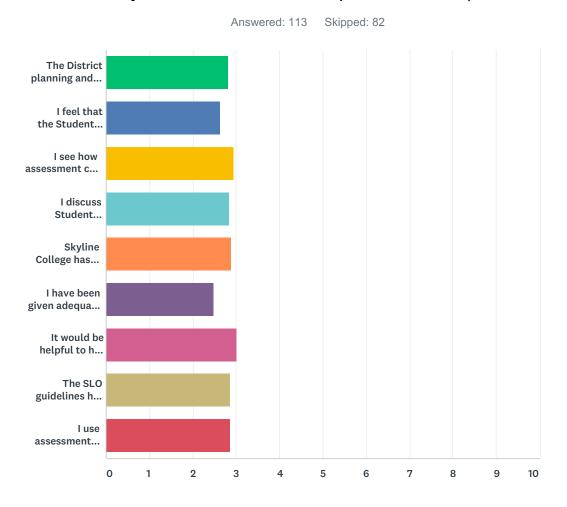
	STRONGLY DISAGREE	DISAGREE	AGREE	STRONGLY AGREE	TOTAL
The College treats students in a fair and ethical way.	4.67% 7	8.00% 12	50.00% 75	37.33% 56	150
Policies and practices of the College clearly demonstrate a commitment to issues of employee equity and diversity.	7.95% 12	17.22% 26	40.40% 61	34.44% 52	151

# Q9 Facilities and campus climate:



	STRONGLY DISAGREE	DISAGREE	AGREE	STRONGLY AGREE	TOTAL	WEIGHTED AVERAGE
I would recommend Skyline College as a good place to work.	5.30% 8	7.28% 11	50.33% 76	37.09% 56	151	3.19
I have reliable cell phone connection in the event of a campus emergency.	30.67% 46	30.00% 45	27.33% 41	12.00% 18	150	2.21

# Q10 Student Learning Outcomes Assessment (if SLOs do not apply to your area of work, skip this section)



	STRONGLY DISAGREE	DISAGREE	AGREE	STRONGLY AGREE	TOTAL	WEIGHTED AVERAGE
The District planning and evaluation are integrated with college planning and evaluation to improve student learning and achievement.	8.33% 9	15.74% 17	61.11% 66	14.81% 16	108	2.82
I feel that the Student Learning Outcomes Assessment Cycle (SLOAC) is meaningful.	17.12% 19	16.22% 18	53.15% 59	13.51% 15	111	2.63
I see how assessment can inform decisions about curriculum, resource allocation, and/or program planning.	6.25% 7	16.96% 19	52.68% 59	24.11% 27	112	2.95
I discuss Student Learning Outcomes (SLOs), assessment plans, assessment results, and/or subsequent action plans with colleagues within and/or outside my department.	10.81% 12	16.22% 18	50.45% 56	22.52% 25	111	2.85
Skyline College has provided sufficient training and ongoing support in student learning outcomes and assessment.	7.27% 8	20.00% 22	49.09% 54	23.64% 26	110	2.89
I have been given adequate time to work on my student learning outcomes and assessment.	20.95% 22	20.95% 22	45.71% 48	12.38% 13	105	2.50

#### Skyline College Employee Survey - Spring 2018

It would be helpful to have an established day each	10.00%	14.55%	40.00%	35.45%		
semester to work on assessment.	11	16	44	39	110	3.01
The SLO guidelines have been clear enough to inform	8.91%	17.82%	51.49%	21.78%		
my course level assessment.	9	18	52	22	101	2.86
I use assessment results to inform subsequent plans.	11.21%	10.28%	59.81%	18.69%		
	12	11	64	20	107	2.86

# Q11 If you would like to have the opportunity to win one of five \$20 gift certificates to the Skyline Bookstore/ World Cup Cafe, please provide us your name, email address, phone number in the space below. Thank you!

Answered: 29 Skipped: 166

ANSWER CHOICES	RESPONSES	
Name	100.00%	29
Company	0.00%	0
Address	0.00%	0
Address 2	0.00%	0
City/Town	0.00%	0
State/Province	0.00%	0
ZIP/Postal Code	0.00%	0
Country	0.00%	0
Email Address	100.00%	29
Phone Number	93.10%	27