(ARC/STSA)

# 2018 Annual Report

Skyline College

3300 College Drive San Bruno, CA 94580-2636

Skylinecollege.edu/surgicaltechnology/

Degree(s) Awarded: Certificate

Length of Program(s): 12 months

#### Program Director

Program Director	Alice Erskine, , RN, MSN, CNOR		
Title:	Program Director		
Address:	Skyline College		
	3300 College Drive		
City, State Zip	San Bruno, CA 94066		
Phone Number:	(650) 738-4470		
Fax Number:	(650) 738-4299		
Email Address:	erskine@smccd.edu		

(ARC/STSA)

## 2018 Annual Report

ENROLLMENT DATA:

Maximum Number of Students per Cohort: 25

Maximum Number of Cohorts (Starts) per Year: 1

Maximum Enrollment Capacity: 25

Current New Students Enrolled (8/1/2017 to 7/31/2018): 24

Current Students Enrolled From Previous Academic Year: 2

Current Enrollment: 26

ENROLLMENT ANALYSIS - analysis of 8/1/2017 to 7/31/2018: Program has admitted one student over the Maximum capacity.

Does the program enroll at or below the program's stated maximum enrollment capacity? NO

ENROLLMENT PLAN OF ACTION AND TIMELINE FOR IMPLEMENTATION: Plan of Action for Enrollment

Lab Ratio: 12/1

Academic Breaks:

07/04/2018-07/04/2018, 08/09/2018-08/14/2018, 09/03/2018-09/03/2018, 10/10/2018-10/10/2018, 11/12/2018-11/12/2018, 11/22/2018-11/23/2018, 12/13/2018-01/10/2019, 01/21/2019-01/21/2019, 02/15/2019-02/19/2019, 03/06/2019-03/06/2019, 03/30/2019-04/08/2019

Tuition/Fees: In-State: \$2,700.00 Out of State: \$9,800.00

Institutional Accreditor(s): Western Association of Schools and Colleges Accrediting Commission for Community and Junior Colleges (WASC-ACCJC) Council for Higher Education Accreditation

#### **PROGRAM ADVISORY COMMITTEE (PAC) DATA:**

### 2018 Annual Report

Date(s) of PAC Meeting(s): 10/11/2017, 03/27/2018

PAC MEMBERS:

Jamaal Philyaw - Current Student

Nadim Satar - Current Student

Kelli Lee - Current Student

Josh Blair - ST Program Graduate - Verified Non-Faculty

Aurore Etienne - ST Program Graduate - Verified Non-Faculty

Mary McKay - ST Program Faculty

Alice Erskine - ST Program Faculty

Gretchen Keys - School Administrator

Dolly Chan - ST Employer - Verified Non-Faculty

Colleen Fiammengo - ST Employer - Verified Non-Faculty

Anjanette Pong - ST Employer - Verified Non-Faculty

Andrew Rosenberg - Physician - Verified Non-Faculty

Olena Goldsmith - Practicing CST - Verified Non-Faculty

Robert Labarthe - Public Member - Verified Non-Faculty

Carol Labarthe - Public Member - Verified Non-Faculty

Attachments: Minutes of Advisory Committee, Minutes of Advisory Committee

BUDGET:	AR 2018	AR 2017	AR 2016
Supplies & Equipment:	\$6,000	\$6,000	\$6,000
Capital Expenditures:	\$0	\$0	\$10,000
Professional Dev:	\$3,000	\$3,000	\$3,000

BUDGET ANALYSIS: The program assesses the budget annually to determine the academic, facility, and faculty needs of the program. This annual report is included in the data used by the Division Dean to determine a fair and equitable distribution of available funds considering the programs's goals an mission. Funds from additional sources such as grants, awards, and state bond issues often supplement this budget. It is adequate for our needs.

#### CLINICAL AFFILIATE SITES:

Name of Institution	City, State	Contact Person	Telephone Number	# of Scrub Slots Available	Site/Contract Status
Mills-Peninsula Medical Center	Burlingame, CA	Diana Maionchi	(650) 696-5592	1	Existing Site Without Changes
San Francisco General Hospital	San Francisco, CA	Joy Kwong	(415) 206-8134	2	Existing Site Without Changes
Santa Clara Valley Medical Center	San Jose, CA	Gina Bommarito	(408) 885-5248	1	Existing Site Without Changes

# 2018 Annual Report

Seton Medical Center	Daly City, CA	Joane Manatan	(650) 991-6511	1	Dropped Site
Stanford Health Services	Stanford, CA	Marylou Jackson	(650) 725-4834	2	Existing Site Without Changes
Lucille Packard Children's Hospital	Palo Alto, CA	Emilie Cervantes	(650) 863-9159	1	Existing Site Without Changes
Children's Hospital Oakland	Oakland, CA	Scout Hebink	(510) 428-3218	1	Existing Site Without Changes
Saint Francis Memorial Hospital	San Francisco, CA	Jason Santiago	(415) 353-6743	1	Existing Site Without Changes
Kaiser Permanente Hospital	San Leandro, CA	Jennifer Mendenhall	(510) 675-5532	1	Existing Site Without Changes
Kaiser Fremont	Fremont, CA	Patricia Kim	(510) 248-5615	1	Existing Site Without Changes
Kaiser Santa Rosa	Santa Rosa, CA	Kory McGuire	(707) 571-4504	1	Existing Site Without Changes
Kaiser South San Francisco	South San Francisco, CA	Jacob Wolfe	(650) 742-3373	1	Existing Site Without Changes
Mercy Medical Center	Mt. Shasta, CA	Larry Hand	(530) 926-6111	1	Existing Site Without Changes
Veterans Affairs Medical Center	San Francisco, CA	Rennie Paw	(415) 221-4810	1	Existing Site Without Changes
Marin General Hospital	Greenbrae, CA	Michael Geramia	(415) 925-7958	1	Existing Site Without Changes
California Pacific Medical Center Pacific	San Francisco, CA	Alicia Chen	(415) 600-3288	1	Existing Site Without Changes
Kaiser Permanente	San Jose, CA	Gabrielle Jones	(408) 363-4423	1	Existing Site Without Changes
Santa Rosa Memorial	Santa Rosa, CA	Myrna Jafari	(707) 525-3210	1	Existing Site Without Changes
San Mateo General	San Mateo, CA	Vicky Magana	(650) 573-2211	1	Existing Site Without Changes
California Pacific Med Center Davies	San Francisco, CA	Jill Ley	(415) 600-5287	1	Existing Site Without Changes
John Muir Medical Center	Walnut Creek, CA	Jeannemarie Hennesey	(925) 285-4313	1	Existing Site Without Changes
Veterans Affairs Medical Center	Palo Alto, CA	Sally Cochico	(650) 493-5000	1	Existing Site Without Changes
Stanford Outpatient Surgery Center	Redwood City, CA	Amy Simpel	(650) 721-7332	1	Existing Site Without Changes
Saint Mary's Medical Center	San Francisco, CA	Bill Gilligan	(415) 750-4022	1	Existing Site Without Changes
Kaiser Medical Center	San Francisco, CA	Dennis Knapper	(415) 833-4790	1	Existing Site Without Changes
El Camino Med Center Los Gatos	Los Gatos, CA	Judy Moreno	(408) 866-3934	1	Existing Site Without Changes
University of California Parnassus	San Francisco, CA	Linda Hirahara	(415) 353-1746	1	Existing Site Without Changes
Kaiser Medical Center	Walnut Creek, CA	Katie Larson	(925) 295-5455	1	Existing Site Without Changes

# 2018 Annual Report

Kaiser Permanente	Antioch, CA	Julie Gurecki	(925) 813-7005	1	Existing Site Without Changes
Hacienda Surgery Center	Pleasanton, CA	Megan Rose	(925) 734-6744	1	Existing Site Without Changes
Petaluma Valley Hospital	Petaluma, CA	Judy Wilhelm	(707) 778-2624	1	Existing Site Without Changes
Washington Hospital	Fremont, CA	Lynn Milam	(510) 494-7019	1	Existing Site Without Changes
California Pacific Medical Center California	San Francisco, CA	Pam Leonard	(415) 600-2059	1	Existing Site Without Changes
El Camino Medical Center	Mountain View, CA	Shelley Reynolds	(650) 940-7333	1	Existing Site Without Changes
Alta Bates Summit MC Ashby	Berkely, CA	Colleen Fiamengo	(510) 204-1526	1	Existing Site Without Changes
Stanford ValleyCare Medical Center	Pleasanton, CA	Christy Kerling	(925) 416-7101	1	Existing Site Without Changes
Alta Bates Summit MC Summit campus	Oakland, CA	Colleen Fiammengo	(510) 869-6581	1	Existing Site Without Changes
Eden Medical Center	Castro Valley, CA	Barry McElye	(510) 889-5001	1	Existing Site Without Changes
Kaiser Permanente	Oakland, CA	Laurel Ng	(510) 752-6235	1	Existing Site Without Changes
Kaiser Permanente	Redwood City, CA	Ria Domingo	(650) 299-3136	1	Existing Site Without Changes
Kaiser Permanente	Richmond, CA	Laurel Ng	(510) 221-9923	1	Existing Site Without Changes
Kaiser Permanente	San Rafael, CA	Jennifer Hershon	(415) 444-2183	1	Existing Site Without Changes
Kaiser Permanente	Santa Clara, CA	Sheila Eason	(408) 851-6230	1	Existing Site Without Changes
Kaiser Permanente	Vallejo, CA	Norma Kast	(707) 651-9380	1	Existing Site Without Changes
El Camino Surgery Center	Mountain View, CA	Sandy Keating	(650) 961-1200	1	New
Pacific Heights Surgery Center	San Francisco, CA	Kara Maiko	(415) 567-1171	1	New
Presidio Surgery Center	San Francisco, CA	Andre Schotte	(415) 346-1218	1	New
San Mateo Surgery Center	San Mateo, CA	Katherine Altonaga	(650) 570-0529	1	New
Sequoia Health Services	Redwood City, CA	Duchess Pimentel	(650) 367-5632	1	Existing Site Without Changes
University of California San Francisco Mission Bay	San Francisco, CA	Anjal Pong	(415) 476-1014	1	Existing Site Without Changes

Attachments: Clinical Site Attestation San Mateo Surgery Center,

Clinical Site Attestation Pacific Heights,

Clinical Site Attestation El Camino Surgery Center, Presidio Surgery Center

### **Program Personnel:**

# 2018 Annual Report

President/CEO	Regina Stanback-Stroud, , RN, MS		
Title:	President, Skyline College		
Address:	Skyline College		
	3300 College Drive		
City, State Zip	San Bruno, CA 94066		
Phone Number:	(650) 738-4111		
Fax Number:	(650) 738-4299		
Email Address:	stroudr@smccd.edu		
Dean	Raymond Hernandez, , RRT, MPH		
Title:	Dean, Math/Science/Technology		
Address:	Skyline College		
	3300 College Drive		
City, State Zip	San Bruno, CA 94066		
Phone Number:	(650) 738-4354		
Fax Number:	(650) 738-4299		
Email Address:	hernandezr@smccd.edu		
Program Core Faculty:			
Mary McKay, AS	Instructional Aide		
Other Program Personnel:			
Gretchen Keys, AS, BS, MS	Director, Allied Health Programs		

Changes to the Methods and/or Tools Used for Student Evaluations: We will utilize video-taped simulations to film the students' Clinical Skills Evaluation prior to entering the hospital training. This will allow the students to view and address their strengths and weaknesses. This will also be viewed by two observers to improve inter-rater reliability.

(ARC/STSA)

# 2018 Annual Report

### **PROGRAM OUTCOMES:**

### **RETENTION (RET):**

RET CURRENT DATA (8/1/2016-7/31/2017)

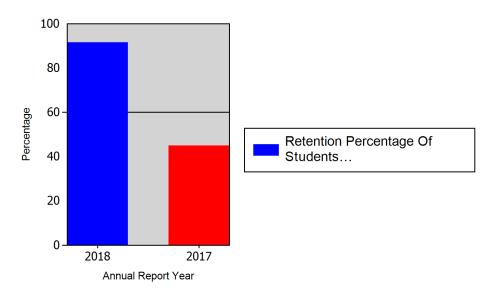
# of Students	# of Students	% of Students
Enrolled	Graduated	Graduated
24	22	92%

RETENTION ANALYSIS (analysis of 8/1/2016-7/31/2017): No Analysis Required

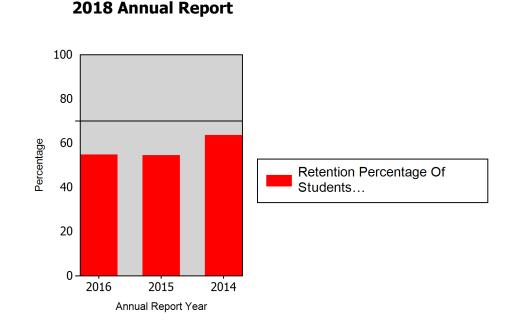
Does the program meet the ARC/STSA threshold for retention? YES

#### RET TRENDS DATA:

Annual Reporting Year	Academic Year	# of Students Enrolled	# of Students Graduated	% of Students Graduated
2018	8/1/2016 - 7/31/2017	24	22	92%
2017	8/1/2015 - 7/31/2016	20	9	45%
2016	8/1/2014 - 7/31/2015	31	17	55%
2015	8/1/2013 - 7/31/2014	22	12	55%
2014	8/1/2012 - 7/31/2013	22	14	64%



Page 7 of 22



RETENTION TRENDS ANALYSIS (analysis of 8/1/2014-7/31/2017): No Analysis Required

Does the program meet or exceed the ARC/STSA threshold for retention for all 3 years? NO

Does the program meet or exceed the ARC/STSA threshold for the most recent year (8/1/2016-7/31/2017)? YES

### OUTCOMES ASSESSMENT EXAM (OAE):

OAE-PARTICIPATION RATE - CURRENT DATA (8/1/2016-7/31/2017)

Outcomes Assessment Exam elected for this reporting year: CST

# of Students	# of Students Who	% of Students
Graduated	Took Exam	Who Took Exam
22	21	95%

ANALYSIS OF OAE PARTICIPATION AND REPORT RESULTS: No Analysis Required

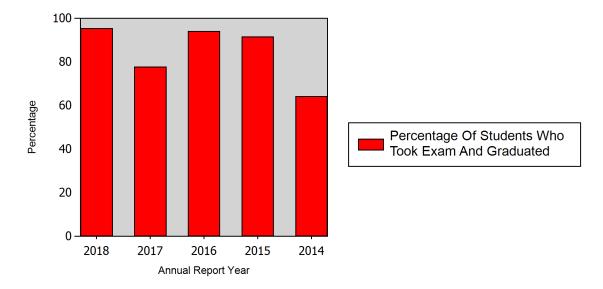
Does the program meet the ARC/STSA threshold for CST Exam participation rate? NO

PLAN OF ACTION AND TIMELINE FOR IMPLEMENTATION TO RAISE OUTCOMES: Plan of Action

OAE-CST PARTICIPATION RATE - TRENDS DATA

Annual Reporting	Academic Year	# of Students	# of Students Who	% of Students
Year		Graduated [CST	Took CST Exam	Who Took CST
		Exam-eligible]		Exam

	2018 Annual Report					
2018	8/1/2016 - 7/31/2017	22	21	95%		
2017	8/1/2015 - 7/31/2016	9	7	78%		
2016	8/1/2014 - 7/31/2015	17	16	94%		
2015	8/1/2013 - 7/31/2014	12	11	92%		
2014	8/1/2012 - 7/31/2013	14	9	64%		



OUTCOMES ASSESSMENT EXAM [CST EXAM] TRENDS ANALYSIS (analysis of 8/1/2014-7/31/2017): No Analysis Required

Does the program meet or exceed the ARC/STSA threshold for Outcomes Assessment Exam [CST Exam] participation rate (100%) for all 3 years? NO

Does the program meet or exceed the ARC/STSA threshold for Outcomes Assessment Exam [CST Exam] participation rate (100%) for the most recent year (8/1/2016-7/31/2017)? NO

OUTCOMES ASSESSMENT EXAM TRENDS (PARTICIPATION RATE) PLAN OF ACTION AND TIMELINE FOR IMPLEMENTATION: Trends Plan of Action

OAE-CST PASS RATE - CURRENT DATA

(8/1/2016-7/31/2017)

Outcomes Assessment Exam elected for this reporting year: CST

# of Students Graduated [CST Exam-eligible]	# of Students Who Took CST Exam	# of Students Who Passed CST Exam	% of Students Who Passed CST Exam
22	21	18	86%

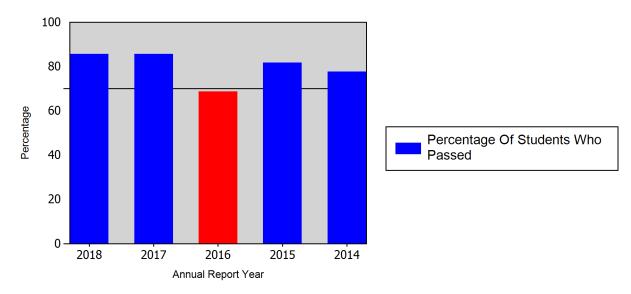
Does the program meet the ARC/STSA threshold for CST Exam pass rate? YES

### 2018 Annual Report

OAE-CST PASS RATE - TRENDS DATA

Annual Reporting Year	Academic Year	OAE Reported	# of Students Graduated [CST Exam-eligible]	# of Students Who Took CST Exam	# of Students Who Passed CST Exam*	% of Students Who Passed CST Exam*
2018	8/1/2016 - 7/31/2017	CST	22	21	18	86%
2017	8/1/2015 - 7/31/2016	CST	9	7	6	86%
2016	8/1/2014 - 7/31/2015	CST	17	16	11	69%
2015	8/1/2013 - 7/31/2014	CST	12	11	9	82%
2014	8/1/2012 - 7/31/2013	CST	14	9	7	78%

\* CST Exam Pass Rate = 70%



OUTCOMES ASSESSMENT EXAM [CST EXAM] PASS RATE TRENDS ANALYSIS (analysis of 8/1/2014-7/31/2017): No Analysis Required

Does the program meet or exceed the ARC/STSA threshold for Outcomes Assessment Exam [CST Exam] pass rate (70%) for all 3 years? NO

Does the program meet or exceed the ARC/STSA threshold for Outcomes Assessment Exam [CST Exam] pass rate (70%) for the most recent year (8/1/2016-7/31/2017)? YES

(ARC/STSA)

# 2018 Annual Report

### **GRADUATE PLACEMENT (GP):**

**GP CURRENT DATA** 

(8/1/2016-7/31/2017)

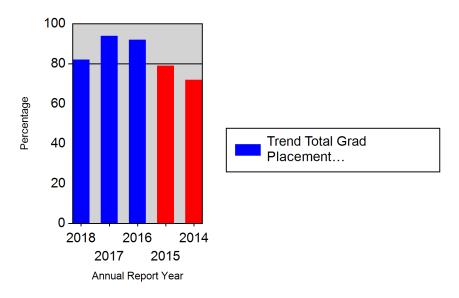
ST Employed %	ST Employed & Cont Ed %	Cont Ed %	Total Grads Placed %
82%	0%	0%	82%

GRADUATE PLACEMENT OUTCOMES ANALYSIS (analysis of 8/1/2016-7/31/2017):

Does the program meet the ARC/STSA threshold for graduate placement (80%)? YES

#### **GP TRENDS DATA**

Annual Reporting Year	Academic Year	# of Students Graduated	ST Employed	ST Employed & Cont Ed	Cont Ed	Total Grad Placement	Total Grad Placement %
2018	8/1/2016- 7/31/2017	22	18	0	0	18	82%
2017	8/1/2014 - 7/31/2015	17	15	0	1	16	94%
2016	8/1/2013 - 7/31/2014	12	10	0	1	11	92%
2015	8/1/2012 - 7/31/2013	14	9	0	2	11	79%
2014	8/1/2011 - 7/31/2012	18	12	1	0	13	72%



GRADUATE PLACEMENT OUTCOMES TREND ANALYSIS (analysis of 8/1/2013-7/31/2017): No Analysis Required

Does the program meet or exceed the ARC/STSA threshold for graduate placement for all 3 years? YES

(ARC/STSA)

# 2018 Annual Report

### **GRADUATE PLACEMENT (GP):**

GP CURRENT DATA

(8/1/2015-7/31/2016)

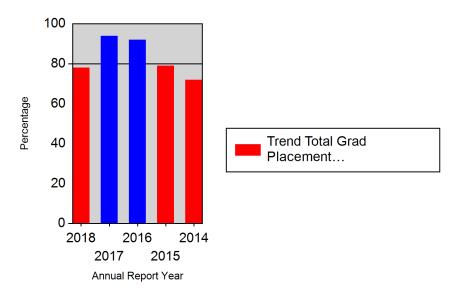
ST Employed %	ST Employed & Cont Ed %	Cont Ed %	Total Grads Placed %
78%	0%	0%	78%

GRADUATE PLACEMENT OUTCOMES ANALYSIS (analysis of 8/1/2015-7/31/2016):

Does the program meet the ARC/STSA threshold for graduate placement (80%)? YES

#### **GP TRENDS DATA**

Annual Reporting Year	Academic Year	# of Students Graduated	ST Employed	ST Employed & Cont Ed	Cont Ed	Total Grad Placement	Total Grad Placement %
2018	8/1/2015- 7/31/2016	9	7	0	0	7	78%
2017	8/1/2014 - 7/31/2015	17	15	0	1	16	94%
2016	8/1/2013 - 7/31/2014	12	10	0	1	11	92%
2015	8/1/2012 - 7/31/2013	14	9	0	2	11	79%
2014	8/1/2011 - 7/31/2012	18	12	1	0	13	72%



GRADUATE PLACEMENT OUTCOMES TREND ANALYSIS (analysis of 8/1/2013-7/31/2017): No Analysis Required

Does the program meet or exceed the ARC/STSA threshold for graduate placement for all 3 years? YES

(ARC/STSA)

## 2018 Annual Report

### EMPLOYER SATISFACTION (ES):

ES SURVEY OUTCOMES - CURRENT DATA

### (8/1/2016-7/31/2017)

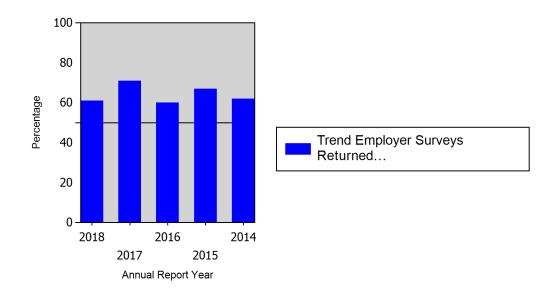
Employer Survey	Employer
Return %	Satisfaction %
61%	100%

EMPLOYER SURVEY RETURN RATE AND SATISFACTION RATE ANALYSIS (analysis of 8/1/2016-7/31/2017):

Does the program meet the ARC/STSA threshold for employer survey return rate (50%)? YES

### ES RETURN RATE - TRENDS DATA

Annual Reporting Year	Academic Year	# of Employer Surveys Distributed	Employer Survey Return %
2018	8/1/2016- 7/31/2017	18	61%
2017	8/1/2014 - 7/31/2015	7	71%
2016	8/1/2013 - 7/31/2014	10	60%
2015	8/1/2012 - 7/31/2013	9	67%
2014	8/1/2011 - 7/31/2012	13	62%



EMPLOYER SURVEY RETURN RATE TREND ANALYSIS (analysis of 8/1/2013-7/31/2017): No Analysis Required

Does the program meet or exceed the ARC/STSA threshold for employer survey return rate (50%) for all 3 years? YES

(ARC/STSA)

## 2018 Annual Report

ES SATISFACTION RATE - CURRENT DATA

(8/1/2016-7/31/2017)

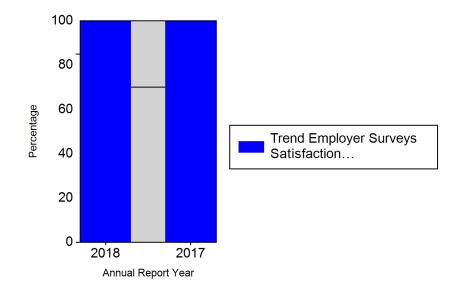
Employer Survey	Employer
Return %	Satisfaction %
61%	100%

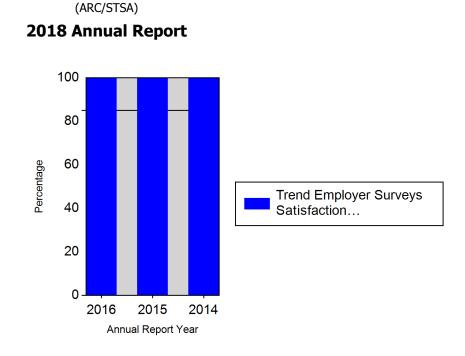
EMPLOYER SURVEY RETURN RATE AND SATISFACTION RATE ANALYSIS (analysis of 8/1/2016-7/31/2017): No Analysis Required

Does the program meet the ARC/STSA threshold for employer survey satisfaction rate (85%)? YES

#### ES SATISFACTION RATE - TRENDS DATA

Annual Reporting Year	Academic Year	# of Employer Surveys Distributed	Employer Satisfaction %
2018	8/1/2016- 7/31/2017	18	100%
2017	8/1/2014 - 7/31/2015	7	100%
2016	8/1/2013 - 7/31/2014	10	100%
2015	8/1/2012 - 7/31/2013	9	100%
2014	8/1/2011 - 7/31/2012	13	100%





EMPLOYER SURVEY SATISFACTION RATE TREND ANALYSIS (analysis of 8/1/2013-7/31/2017): No Analysis Required

Does the program meet or exceed the ARC/STSA threshold for employer survey satisfaction rate (85%) for all 3 years? YES

### EMPLOYER SATISFACTION (ES):

ES SURVEY OUTCOMES - CURRENT DATA

### (8/1/2015-7/31/2016)

Employer Survey	Employer
Return %	Satisfaction %
100%	100%

EMPLOYER SURVEY RETURN RATE AND SATISFACTION RATE ANALYSIS (analysis of 8/1/2015-7/31/2016):

Does the program meet the ARC/STSA threshold for employer survey return rate (50%)? YES

### ES RETURN RATE - TRENDS DATA

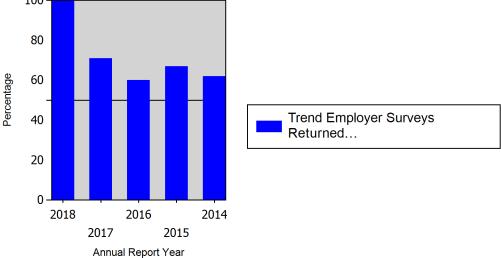
Annual Reporting Year	Academic Year	# of Employer Surveys Distributed	Employer Survey Return %
2018	8/1/2015- 7/31/2016	7	100%
2017	8/1/2014 - 7/31/2015	7	71%
2016	8/1/2013 - 7/31/2014	10	60%

 2018 Annual Report

 2015
 8/1/2012 - 9
 67%

 2014
 8/1/2011 - 13
 62%

 100
 100
 100



EMPLOYER SURVEY RETURN RATE TREND ANALYSIS (analysis of 8/1/2013-7/31/2017): No Analysis Required

Does the program meet or exceed the ARC/STSA threshold for employer survey return rate (50%) for all 3 years? YES

### ES SATISFACTION RATE - CURRENT DATA

### (8/1/2015-7/31/2016)

Employer Survey	Employer
Return %	Satisfaction %
100%	100%

EMPLOYER SURVEY RETURN RATE AND SATISFACTION RATE ANALYSIS (analysis of 8/1/2015-7/31/2016): No Analysis Required

Does the program meet the ARC/STSA threshold for employer survey satisfaction rate (85%)? YES

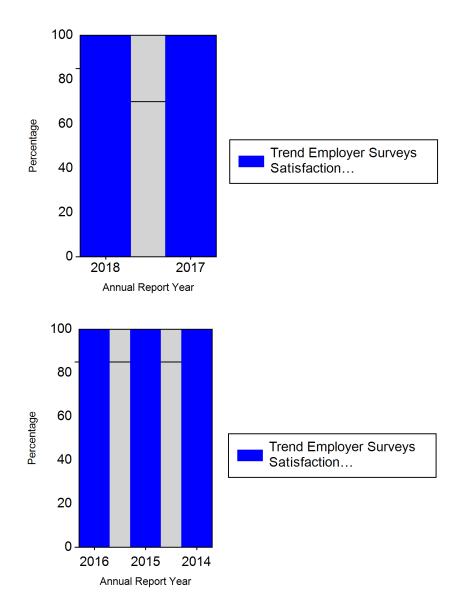
### ES SATISFACTION RATE - TRENDS DATA

Annual Reporting Year	Academic Year	# of Employer Surveys Distributed	Employer Satisfaction %
2018	8/1/2015- 7/31/2016	7	100%
2017	8/1/2014 - 7/31/2015	7	100%

(ARC/STSA)

## 2018 Annual Report

2016	8/1/2013 - 7/31/2014	10	100%
2015	8/1/2012 - 7/31/2013	9	100%
2014	8/1/2011 - 7/31/2012	13	100%



EMPLOYER SURVEY SATISFACTION RATE TREND ANALYSIS (analysis of 8/1/2013-7/31/2017): No Analysis Required

Does the program meet or exceed the ARC/STSA threshold for employer survey satisfaction rate (85%) for all 3 years? YES

(ARC/STSA)

## 2018 Annual Report

### **GRADUATE SATISFACTION (GS):**

GS SURVEY OUTCOMES - CURRENT DATA

(8/1/2016-7/31/2017)

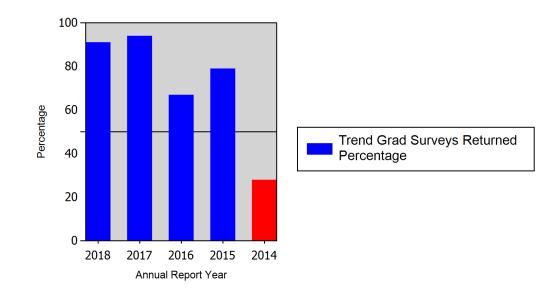
Graduate Surveys	Graduate	
Returned %	Satisfaction %	
91%	95%	

GRADUATE SURVEY RETURN RATE AND SATISFACTION RATE ANALYSIS (analysis of 8/1/2016-7/31/2017):

Does the program meet the ARC/STSA threshold for graduate survey return rate (50%)? YES

#### GS RETURN RATE - TRENDS DATA

Annual Reporting Year	Academic Year	# of Graduate Surveys Distributed	Graduate Survey Return %
2018	8/1/2016- 7/31/2017	22	91%
2017	8/1/2014 - 7/31/2015	17	94%
2016	8/1/2013 - 7/31/2014	12	67%
2015	8/1/2012 - 7/31/2013	14	79%
2014	8/1/2011 - 7/31/2012	18	28%



GRADUATE SURVEY RETURN RATE TREND ANALYSIS (analysis of 8/1/2013-7/31/2017): No Analysis Required

(ARC/STSA)

# 2018 Annual Report

Does the program meet or exceed the ARC/STSA threshold for graduate survey return rate (50%) for all 3 years? YES

GS SATISFACTION RATE - CURRENT DATA

(8/1/2016-7/31/2017)

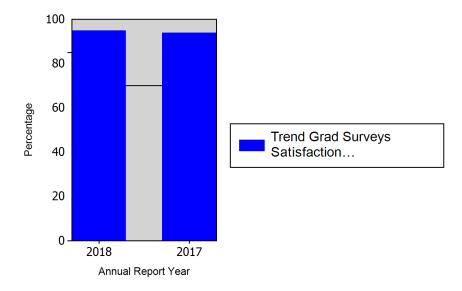
Graduate Surveys	Graduate	
Returned %	Satisfaction %	
91%	95%	

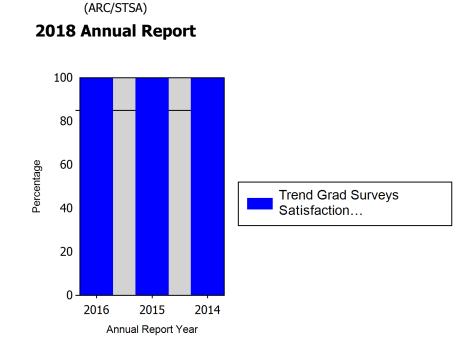
GRADUATE SURVEY RETURN RATE AND SATISFACTION RATE ANALYSIS (analysis of 8/1/2016-7/31/2017): No Analysis Required

Does the program meet the ARC/STSA threshold for graduate survey satisfaction rate (85%)? YES

### GS SATISFACTION RATE - TRENDS DATA

Annual Reporting Year	Academic Year	# of Graduate Surveys Distributed	Graduate Satisfaction %
2018	8/1/2016- 7/31/2017	22	95%
2017	8/1/2014 - 7/31/2015	17	94%
2016	8/1/2013 - 7/31/2014	12	100%
2015	8/1/2012 - 7/31/2013	14	100%
2014	8/1/2011 - 7/31/2012	18	100%





GRADUATE SURVEY SATISFACTION RATE TREND ANALYSIS (analysis of 8/1/2013-7/31/2017): No Analysis Required

Does the program meet or exceed the ARC/STSA threshold for graduate survey satisfaction rate (85%) for all 3 years? YES

### **GRADUATE SATISFACTION (GS):**

GS SURVEY OUTCOMES - CURRENT DATA

(8/1/2015-7/31/2016)

Graduate Surveys	Graduate	
Returned %	Satisfaction %	
67%	83%	

GRADUATE SURVEY RETURN RATE AND SATISFACTION RATE ANALYSIS (analysis of 8/1/2015-7/31/2016):

Does the program meet the ARC/STSA threshold for graduate survey return rate (50%)? YES

#### GS RETURN RATE - TRENDS DATA

Annual Reporting Year	Academic Year	# of Graduate Surveys Distributed	Graduate Survey Return %
2018	8/1/2015- 7/31/2016	9	67%
2017	8/1/2014 - 7/31/2015	17	94%
2016	8/1/2013 - 7/31/2014	12	67%
2015	8/1/2012 - 7/31/2013	14	79%

2014 8/1/2011 -18 28% 7/31/2012 100 80 Percentage 60 Trend Grad Surveys Returned 40 Percentage 20 0 2018 2017 2016 2015 2014 Annual Report Year

GRADUATE SURVEY RETURN RATE TREND ANALYSIS (analysis of 8/1/2013-7/31/2017): No Analysis Required

Does the program meet or exceed the ARC/STSA threshold for graduate survey return rate (50%) for all 3 years? YES

### GS SATISFACTION RATE - CURRENT DATA

#### (8/1/2015-7/31/2016)

Graduate Surveys	Graduate	
Returned %	Satisfaction %	
67%	83%	

GRADUATE SURVEY RETURN RATE AND SATISFACTION RATE ANALYSIS (analysis of 8/1/2015-7/31/2016): No Analysis Required

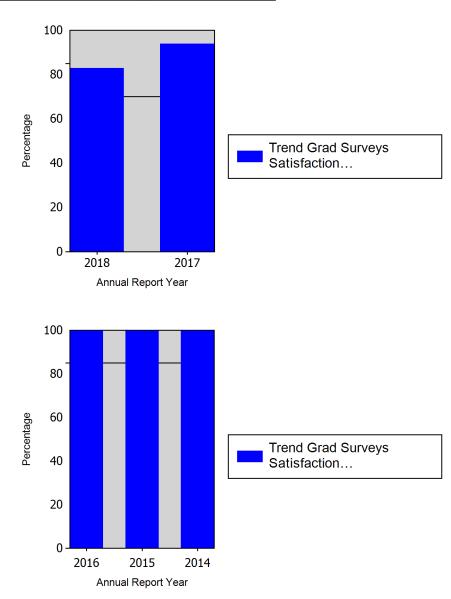
Does the program meet the ARC/STSA threshold for graduate survey satisfaction rate (85%)? YES

### GS SATISFACTION RATE - TRENDS DATA

Annual Reporting Year	Academic Year	# of Graduate Surveys Distributed	Graduate Satisfaction %
2018	8/1/2015- 7/31/2016	9	83%
2017	8/1/2014 - 7/31/2015	17	94%
2016	8/1/2013 - 7/31/2014	12	100%

# 2018 Annual Report

2015	8/1/2012 - 7/31/2013	14	100%
2014	8/1/2011 - 7/31/2012	18	100%



GRADUATE SURVEY SATISFACTION RATE TREND ANALYSIS (analysis of 8/1/2013-7/31/2017): No Analysis Required

Does the program meet or exceed the ARC/STSA threshold for graduate survey satisfaction rate (85%) for all 3 years? YES